### Foothill Ranch Restaurant Space

FOR LEASE

26652 Portola Pkwy, Foothill Ranch, CA 92610





#### **Site Information**

PROJECT SUMMARY

Size of Site .85 acres Buildable  $\pm 6,000 sf$ **Parking Spaces** 43 spaces

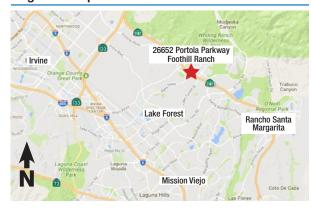
TRAFFIC COUNTS

Portola Parkway ± 14,900 ADT **Towne Center Pkwy** ± 10,100 ADT **Alton Parkway** ± 12,100 ADT

#### **Demographics**

<u>Radius</u>	1 Mile	2 Mile	3 Mile
2016 Projection Population 2016 Estimate Population 2016 Projection Households 2016 Estimate Households	12,598 11,707 4,276 3,955	25,331 23,758 8,758 8,195	67,829 64,575 23,915 22,729
HH INCOME			
2016 Average	\$147,284	\$135,394	\$126,037
2016 Med	\$130,636	\$117,237	\$106,727

#### **Regional Map**





### Project Developer

www.CalbayCorp.com Manhattan Beach, CA

#### **RYAN SHEA**

(310) 545-8350 - Office (310) 963-6614 - Cell Ryan@CalBayCorp.com

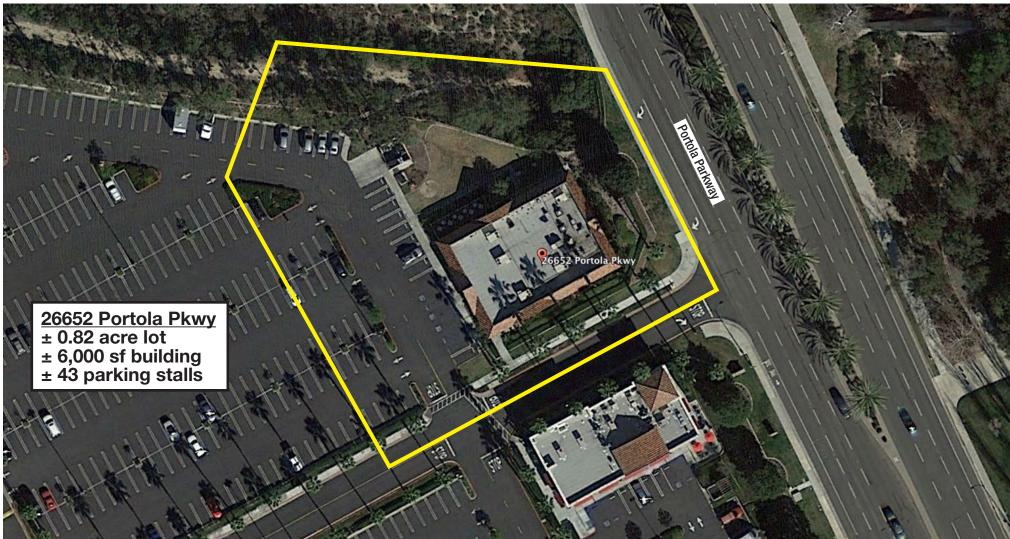
#### **PERRY MANN**

(310) 545-8350 - Office (480) 229-4411 - Cell Perry@CalBayCorp.com

## Foothill Ranch Restaurant Space FOR LEASE

26652 Portola Pkwy, Foothill Ranch, CA 92610







Project Developer

www.CalbayCorp.com Manhattan Beach, CA

#### **RYAN SHEA**

(310) 545-8350 – Office (310) 963-6614 – Cell Ryan@CalBayCorp.com

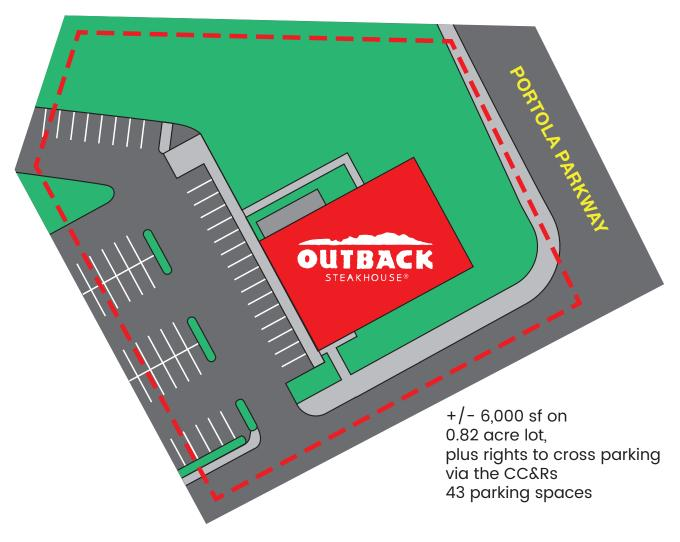
#### **PERRY MANN**

(310) 545-8350 – Office (480) 229-4411 – Cell Perry@CalBayCorp.com

## Foothill Ranch Restaurant Space FOR LEASE

26652 Portola Pkwy, Foothill Ranch, CA 92610







Project Developer

www.CalbayCorp.com Manhattan Beach, CA

#### **RYAN SHEA**

(310) 545-8350 – Office (310) 963-6614 – Cell Ryan@CalBayCorp.com

#### **PERRY MANN**

(310) 545-8350 – Office (480) 229-4411 – Cell Perry@CalBayCorp.com

# Foothill Ranch Restaurant Space FOR LEASE

26652 Portola Pkwy, Foothill Ranch, CA 92610







Project Developer

www.CalbayCorp.com Manhattan Beach, CA

#### **RYAN SHEA**

(310) 545-8350 – Office (310) 963-6614 – Cell Ryan@CalBayCorp.com

#### **PERRY MANN**

(310) 545-8350 – Office (480) 229-4411 – Cell Perry@CalBayCorp.com